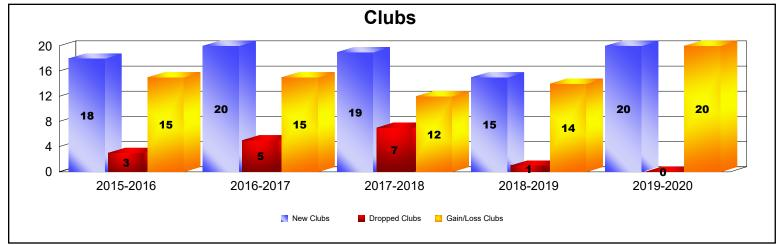
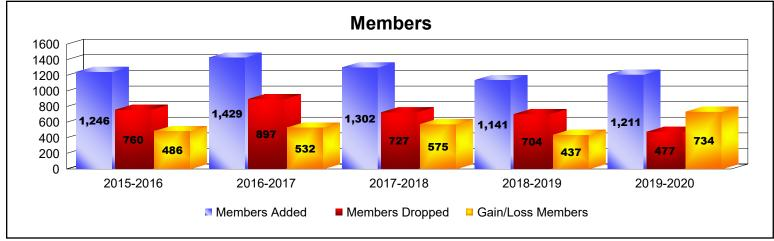
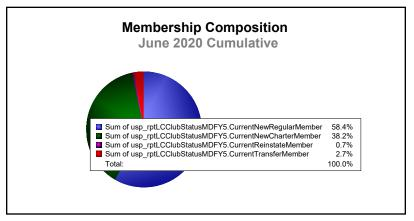
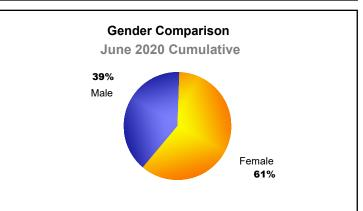
## **Multiple District E**

Year	New Clubs	Dropped Clubs	Gain/ Loss Clubs	New Members	Charter Members	Reinstate Members	Transfer Members	Total Member Added	Total Members Dropped	Gain/ Loss Members
2015-2016	18	3	15	747	456	30	13	1,246	760	486
2016-2017	20	5	15	842	526	22	39	1,429	897	532
2017-2018	19	7	12	722	543	18	19	1,302	727	575
2018-2019	15	1	14	701	413	7	20	1,141	704	437
2019-2020	20	0	20	707	463	8	33	1,211	477	734
Average	18	3	15	744	480	17	25	1,266	713	553









MBR0065 Page 1 of 1 9/9/2020 2:55:58AM